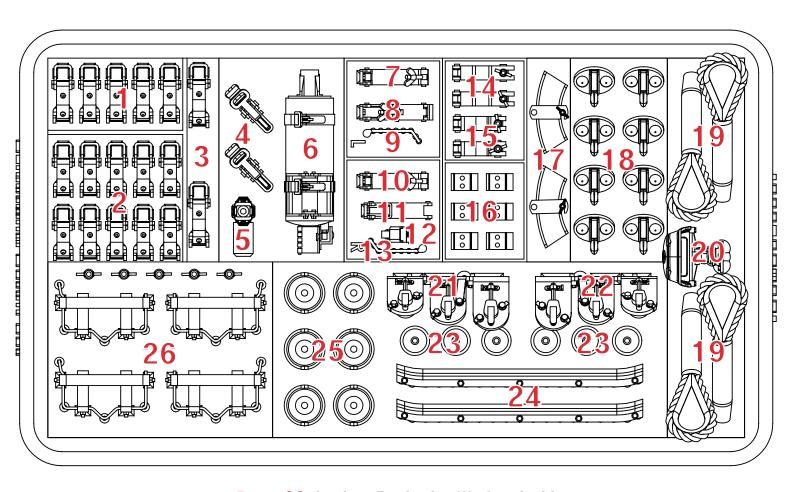
BSK Model 3D Printed Detail Set

- 1. This product is a high-quality detail up set printed with a 3D printer.
- 2. This product is printed with a very flexible material.
- 3. This product has a significantly lower risk of breakage and can be cut very easily with a knife.
- 4. This product has very small parts. When you cut the parts, be careful not to fly them off.
- 5. Use Super Glue when bonding parts on the kit.
- 6. When applying a 3D printed part to a part of the kit, cut and open the 3D printed part for fitting if a part of kit is too large to fit. The 3D printed parts are more flexible than you imagine.
- 7. This product can be applied to a variety of kits. Please assemble it with reference to photos or parts of the model kit being manufactured.
- 8. This product consists of only 3D printed parts. PE and any other parts are not included.





Part 26 is for Pz.kpfw.III Ausf. M











Place Part 19 on part 14 and 15



